International Journal of Science and Research (IJSR)

ISSN (Online): 2319-7064

Index Copernicus Value (2013): 6.14 | Impact Factor (2014): 5.611

Sushruta: Father of Plastic Surgery

Champaneria MC¹, Workman AD, Gupta SC.

From the Department of Plastic Surgery, Loma Linda University Medical Center, Loma Linda, CA.

Abstract: Today, we have high standard of plastic and reconstructive surgery. but it has gone through many milestones. The first earliest milestone is found in Ayurveda, the science of life since ancient Indian era. Shalyatantra, the main surgical branch of Ayurveda, which is a constant source of surgical knowledge till now. Various plastic and reconstructive surgical procedures are mentioned in Shalyatantra[surgery]. These operative procedures were being performed by the great ancient Indian surgeon and the father of plastic surgery Acharya Sushrut. He has described various methods of repair of wonds, rhinoplasty and earoplasty. The principles and methods of plastic surgery which were described by Sushruta, are being adopted and practiced by today's modern surgeons. Unfortunately, the subsequent Ayueveda surgeons could not practise, develop and modify the art and skills of plastic surgery.

Keywords: Ayurveda, Shalyatantra, Acharya Sushrut, Plastic and reconstructive Surgery, rhinoplasty

1. Introduction

Paper ID: NOV153097

Sushruta is considered the "Father of Plastic Surgery." He lived in India sometime between 1000 and 800 BC, and is responsible for the advancement of medicine in ancient India. His teaching of anatomy, pathophysiology, and therapeutic strategies were of unparalleled luminosity, especially considering his time in the historical record. He is notably famous for nasal reconstruction, which can be traced throughout the literature from his depiction within the Vedic period of Hindu medicine to the era of Tagliacozzi during Renaissance Italy to modern-day surgical practices. The primary focus of this historical review is centered on Sushruta's anatomical and surgical knowledge and his creation of the cheek flap for nasal reconstruction and its transition to the "Indian method." The influential nature of the Sushruta Samhita, the compendium documenting Sushruta's theories about medicine, is supported not only by anatomical knowledge and surgical procedural descriptions contained within its pages, but by the creative approaches that still hold true todayPlastic surgery seems to be an invention of the modern age. The desire to attain physical beauty is no doubt one of the factors that has contributed to the popularity of this procedure. Apart from cosmetic reasons, plastic surgery is also carried out for reconstructive purposes. Yet, plastic surgery has been around longer than most people realize. One of the earliest instances of plastic surgery can be found in the *Sushruta Samhita*, an important medical text from India.

The Sushruta Samhita is commonly dated to the 6th century B.C., and is attributed to the physician Sushruta (meaning "very famous" in Sanskrit). The Sushruta Samhita's most well-known contribution to plastic surgery is the reconstruction of the nose, known also as rhinoplasty. The process is described as such:

The portion of the nose to be covered should be first measured with a leaf. Then a piece of skin of the required size should be dissected from the living skin of the cheek, and turned back to cover the nose, keeping a small pedicle attached to the cheek. The part of the nose to which the skin is to be attached should be made raw by cutting the nasal stump with a knife. The physician then should place the skin on the nose and stitch the two parts swiftly, keeping the skin properly elevated by inserting two tubes of eranda (the castor-oil plant) in the position of the nostrils, so that the new nose gets proper shape. The skin thus properly adjusted, it should then be sprinkled with a powder of licorice, red sandal-wood and barberry plant. Finally, it should be covered with cotton, and clean sesame oil should be constantly applied. When the skin has united and granulated, if the nose is too short or too long, the middle of the flap should be divided and an endeavor made to enlarge or shorten it.



A statue dedicated to Sushruta at the Patanjali Yogpeeth institute in Haridwar. Wikimedia, CC

Volume 5 Issue 3, March 2016

Other contributions of the *Sushruta Samhita* towards the practice of plastic surgery include the use of cheek flaps to reconstruct absent ear lobes, the use of wine as anesthesia, and the use of leeches to keep wounds free of blood clots.

Original Article

Sushruta: The first Plastic Surgeon in 600 B.C.

S Saraf, R Parihar

Keywords: indian rhinoplasty method, sushruta

Citation: S Saraf, R Parihar. Sushruta: The first Plastic Surgeon in 600 B.C.. The Internet Journal of Plastic Surgery. 2006 Volume 4 Number 2.

Abstract

Sushruta, one of the earliest surgeons of the recorded history (600 B.C.) is believed to be the first individual to describe plastic surgery. Sushruta who lived nearly 150 years before Hippocrates vividly described the basic principles of plastic surgery in his famous ancient treatise 'Sushruta Samhita' 1,2 in 600 B.C. 'Sushruta Samhita' (Sushruta's compendium) which is one of the oldest treatise dealing with surgery in the world indicates that he was probably the first surgeon to perform plastic surgical operations. This paper presents a historical window into various contributions of Sushruta to plastic surgery and allied fields which were described in 'Sushruta Samhita' more than 2500 years ago.

Although many people consider Plastic Surgery as a relatively new specialty, the origin of the plastic surgery had his roots more than 4000 years old in India, back to the Indus River Civilization. The mythico-religious shlokas (hymns) associated with this civilization were compiled in Sanskrit language between 3000 and 1000 B.C. in the form of Vedas, the oldest sacred books of the Hindu religion. This era is referred to as the Vedic period (5000 years B.C) in Indian history during which the the four Vedas, namely the Rigveda, the Samaveda, the Yajurveda, and the Atharvaveda were compiled. All the four Vedas are in the form of shlokas (hymns), verses, incantations and rites in Sanskrit language.₃ ,Sushruta Samhita' is believed to be a part of Atharvaveda.₄

"Sushruta Samhita'(Sushruta's compendium), which describes the ancient tradition of surgery in Indian medicine is considered as one of the most brilliant gems in Indian medical literature. This treatise contains detailed descriptions of teachings and practice of the great ancient surgeon Sushruta (Figure-1) which has considerable surgical knowledge of relevance even today.




Figure 1: Sushruta (600 B.C.)

The "Sushruta Samhita' contains the major surgical text of the Vedas and is considered to be the most advanced compilation of surgical practices of its time. ,Sushruta Samhita' encomprises not only the teaching regarding the plastic surgery but contains composite teachings of the surgery and all the allied branches including midwifery and making it a comprehensive treatise on the entire medical discipline. Sushruta believed that knowledge of both surgery and medicine are essential to constitute a good doctor who otherwise "is like a bird with only one wing." In fact, Sushruta emphasized in his text that unless one possesses enough knowledge of relevant sister branches of learning, one cannot attain proficiency in one's own subject of study. According to Sushruta, "Any one, who wishes to acquire a thorough knowledge of anatomy, must prepare a dead body and carefully observe and examine all its parts". The method of study was to submerge the body in water and allow it to decompose followed by examination of the decomposing body at intervals to study structures, layer by layer, as they got exposed following decomposition. The most important point to note here is that the dissection was performed without using knife.

The exact period of Sushruta is unclear but most scholars put him him between 600 to 1000 BC.5,6,7,8 Sushruta lived, taught and practiced his art in the area that corresponds presently to the city of Varanasi (Kashi, Benares) in northern part of India. Varanasi, on the banks of the Ganges is one of the holiest places in India and is also the home of Buddhism and Ayurveda, one of the oldest medical disciplines. The followers of Sushruta were called as Saushrutas. The new student was expected to study for at least 6 years. Before

starting his training he had to take a solemn oath, which can be compared to that of Hippocrates._{9,10} He taught the surgical skills to his students on various experimental modules, for instance, incision on vegetables (like watermelon, gourd, cucumber etc.), probing on worm eaten wood, preceding present day workshops by more than 2600 years.(Figure-2)



Figure 2: ""Saushrutas", doing mock surgeries on gourds, watermelons, cucumbers

This master literature remained preserved for many centuries exclusively in the Sanskrit language which prevented the dissemination. of the knowledge to the west and other parts of the world. Later the original text was lost and the present extant one is believed to be a revision by the Buddhist scholar Vasubandhu (circa AD 360-350). In the eighth century A.D., "Sushruta Samhita' was translated into Arabic as Kitab-Shaw Shoon-a-Hindi and Kitab-i-Susrud. The translation of "Sushruta Samhita' was ordered by the Caliph Mansur (A.D.753 -774).11 One of the most important documents in connection with ancient Indian medicine is the Bower Manuscript, a birch-bark medical treatise discovered in Kuchar (in Eastern Turkistan), dated around AD 450 and is housed in the Oxford University library. 12 The first European translation of "Sushruta Samhita' was published by Hessler in Latin and into German by Muller in the early 19th century. The first complete English translation was done by Kaviraj Kunja Lal Bhishagratna in three volumes in 1907 at Calcutta.1

The treatise's insight, accuracy and detail of the surgical descriptions are most impressive. In the book's 184 chapters, 1,120 conditions are listed, including injuries and illnesses relating to ageing and mental illness. The compendium of Sushruta includes many chapters on the training and practice of surgeons. The Sushruta Samhita describes over 120 surgical instruments (Figure-3), 5,13 300 surgical procedures and classifies human surgery in 8 categories.

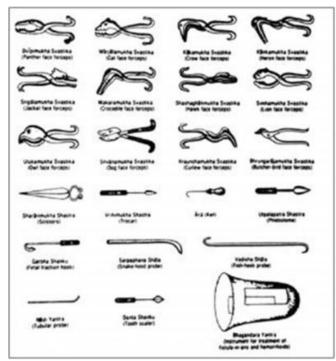


Figure 3: Surgical instruments as described by Sushruta

The ancient surgical science was known as Salya-tantra. Salya-tantra (surgical science) embraces all processes aiming at the removal of factors responsible for producing pain or misery to the body or mind. Salya(salya-surgical instrument) denotes broken parts of an arrow /other sharp weapons while tantra denotes maneuver. The broken parts of the arrows or similar pointed weapons were regarded as the commonest and most dangerous objects causing wounds and requiring surgical treatment. Shushruta has described surgery under eight heads Chedya (excision), Lekhya (scarification), Vedhya (puncturing), Esya (exploration), Ahrya (extraction), Vsraya (evacuation) and Sivya (Suturing).9,10

All the basic principles of plastic surgery like planning, precision, haemostasis and perfection find an important place in Sushruta's writings on this subject. Sushruta described various reconstructive methods or different types of defects like release of the skin for covering small defects, rotation of the flaps to make up for the partial loss and pedicle flaps for covering complete loss of skin from an area. 14 (Figure -4)



Figure 4: Sushruta doing earlobe reconstruction

One of the great highlight of Sushruta's surgery was the operation of Rhinoplasty. The making of a new nose captured the imagination of the medical world and brought him fame as the originator of plastic surgery. The famous Indian Rhinoplasty (reproduced in the October 1794 issue of the Gentleman's Magazine of London) is a modification of the ancient Rhinoplasty described by Sushruta in 600 B.C. 15 (Figure-5). Even today pedicled forehead flap is referred to as the Indian flap.




Figure 5: Reconstruction of the nose by forehead Rhinoplasty

Ackernecht has aptly observed -"There is little doubt that plastic surgery in Europe which flourished in medieval Italy is a direct descendant of classical Indian surgery".5,16

In describing the method of Rhinoplasty (Nasikasandhana) Sushruta says ₁₇:

"The portion of the nose to be covered should be first measured with a leaf. Then a piece of skin of the required size should be dissected from the living skin of the cheek, and turned back to cover the nose, keeping a small pedicle attached to the cheek. The part of the nose to which the skin is to be attached should be made raw by cutting the nasal stump with a knife. The physician then should place the skin on the nose and stitch the two parts swiftly, keeping the skin properly elevated by inserting two tubes of eranda (the castor-oil plant) in the position of the nostrils, so that the new nose gets proper shape. The skin thus properly adjusted, it should then be sprinkled with a powder of liquorice, red sandal-wood and barberry plant. Finally, it should be covered with cotton, and clean sesame oil should be constantly applied. When the skin has united and granulated, if the nose is too short or too long, the middle of the flap should be divided and an endeavor made to enlarge or shorten it." (SS. 1.16).

Speculations have been raised as how, in the absence of anesthetics, the Indian surgeons carried out such major operations. Sushruta writes that "wine should be used before operation to produce insensibility to pain." He again remarks: "The patient who has been fed, does not faint, and he who is rendered intoxicated, does not feel the pain of the operation."

Sushruta considered surgery the first and foremost branch of medicine and stated_{1,3}: "Surgery has the superior advantage of producing instantaneous effects by means of surgical instruments and appliances. Hence, it is the highest in value of all the medical tantras. It is eternal and a source of infinite piety, imports fame and opens the gates of Heaven to its votaries. It prolongs the duration of human existence on earth and helps men in successfully fulfilling their missions and earning a decent competence in life."

Health, according to Sushruta is a state of physical and mental well-being brought about and preserved by the maintenance of humours, good nutrition, proper elimination of waste products and a pleasant harmony of the body and the mind. Sushruta says there can be nothing more magnificent than the act of treating human suffering, life giving, indeed is virtue and fame personified.

He warns that improper intervention with surgical maneuver due either to ignorance of the progress of the disease-process, greed for money or lack of judgment, lead only to complications. Sushruta's general advice to physicians would certainly apply to doctors in any age and anywhere in the world: "A physician who has set out on this path should have witnessed operations. He must be licensed by the king. He should be clean and keep his nails and hair short. He should be cheerful, well-spoken and honest',

The genius of Sushruta prompted eminent surgeon Whipple to declare - "All in all, Susruta must be considered the greatest surgeon of the premedieval period." Rhazes repeatedly quoted Sushruta as the foremost authority in surgery. $_{13}$

International Journal of Science and Research (IJSR) ISSN (Online): 2319-7064

Index Copernicus Value (2013): 6.14 | Impact Factor (2014): 5.611

The Sushruta's contribution in the field of Plastic Surgery can be enumerated as follows 2,5,10,11,14,17:

- 1) Rhinoplasty (cheek)
- 2) Classification of mutilated ear lobe defects and techniques for repair of torn ear lobes (15 different types of otoplasties)
- 3) Cheek flap for reconstruction of absent ear lobe.
- Repair of accidental lip injuries and congenital cleft lip.
- 5) Piercing children's ear lobe with a needle or awl.
- 6) Use of suture materials of bark, tendon, hair and silk.
- 7) Needles of bronze or bone (circular, two fingerbreadths wide and straight, triangular bodied, three finger - breadths wide)
- 8) Classification of burns into four degrees and explaining the effect of heat stroke, frostbite, and lightening injuries 14.
- 9) Fourteen types of bandaging capable of covering almost all the regions of the body and different methods of dressings with various medicaments.
- 10) Use of wine to dull the pain of surgical incisions.
- 11) Described 20 varieties of sharp instruments *(sastra) and 101 types of blunt instruments (yantra) and their handling techniques.
- 12) Systematic dissection of cadavers.
- Advocated the practice of mock operations on inanimate objects such as watermelons, clay plots and reeds
- 14) Use of leeches to keep wounds free of blood clots.
- 15) A code of ethics for teachers as well as students.
- *"should have an edge so fine that it should divide the hairs on the skin."

The Sushruta's contributions to allied fields are: 2, 3, 5,10,11,14

- Surgical demonstration of techniques of making incisions, probing, extraction of foreign bodies, alkali and thermal cauterization, tooth extraction, excisions, trocars for draining abscess draining hydrocele and ascitic fluid.
- 2) Described removal of the prostate gland, urethral stricture dilatation, vesiculolithotomy, hernia surgery, caesarian section, management of haemorrhoids, fistulae, laparotomy and management of intestinal obstruction, perforated intestines, accidental perforation of the abdomen with protrusion of omentum.
- 3) Classified details of the six types of dislocations, twelve varieties of fractures and classification of the bones and their reaction to the injuries.
- Principles of fracture management, viz., traction, manipulation, appositions and stabilization including some measures of rehabilitation and fitting of prosthetics.
- 5) Classification of eye diseases (76) with signs, symptoms, prognosis, medical/surgical interventions and cataract surgery.
- 6) Description of method of stitching the intestines by using ant-heads as stitching material.
- 7) First to deal with embryology and sequential development of the structures of the fetus.
- 8) Dissection and study of anatomy of human body.
- Introduction of wine to dull the pain of surgical incisions.

10) Enumeration of 1120 illnesses and recommended diagnosis by inspection, palpation and auscultation.

Sushruta took surgery in medieval India to admirable heights and that era was later regarded as The Golden Age of Surgery in ancient India .Because of his numerous seminal contributions to the science and art of surgery in India, he is regarded as the 'Father of Indian Surgery' and the 'Father of Indian Plastic Surgery'.

In "The source book of plastic surgery'," Frank McDowell aptly described Sushruta as follows₁₉: "Through all of Sushruta's flowery language, incantations and irrelevancies, there shines the unmistakable picture of a great surgeon. Undaunted by his failures, unimpressed by his successes, he sought the truth unceasingly and passed it on to those who followed. He attacked disease and deformity definitively, with reasoned and logical methods. When the path did not exist, he made one."

2. Reconstructive Surgery in India

In 1792 Tippu Sultan's soldiers captured a Maratha cartdriver named Cowasjee (Kawasji) in the British army and cut of his nose and an arm. A year later, a kumbhar (potter) vaidya in Puna reconstructed Kawasji's nose. Two British surgeons in the Bombay Presidency, Thomas Cruso and James Findlay witnessed this skilful procedure and noted the details. In October 1794, this account was published in The Gentleman's Magazine of London, describing it as an operation, not uncommon in India and has been practiced for time immemorial"! This procedure, similar to that cited in the Sushrut Samhita, ultimately changed the course of plastic surgery in Europe and the world. It was different from Sushrut's, in that Kawasji's graft was taken from his forehead. Sushrut grafted skin from the cheek. To aid healing, he prescribed the use of three herbs and cotton wool soaked with sesame seed oil in dressing the graft. After the graft healed, he advocated cutting off the tissue joined to the cheek (Sutrasthan 16/18).

Regarding cosmetic surgery, Sushrut could also reconstruct ear lobes and enumerates fifteen ways in which to repair them. Guido Majno in The Healing Hand: Man and Wound in the Ancient World (1975), notes that, "Through the habit of stretching their earlobes, the Indians became masters in a branch of surgery that Europe ignored for another two thousand years." Sushrut meticulously details the pre–and post–operative procedures. After stitching, for example, he prescribes dressing the lobe by applying honey and ghee, then covering with cotton and gauze and finally binding with a thread, neither too tightly nor too loosely. Torn lips were also treated in a similar manner (Sutrasthan 16/2–7, 18, 19).

References

- [1] Sushruta Samhita. English translation by Kaviraj Kunja Lal Bhishagratna, Calcutta, 1907, Chapter 16, 152-154.
- [2] Bhishagratna KK. The Sushruta Samhita. [English translation based on the original Sanskrit text.] Varanasi, India, 1963; Chowkhamba Sanskrit Series Office.

International Journal of Science and Research (IJSR)

ISSN (Online): 2319-7064

Index Copernicus Value (2013): 6.14 | Impact Factor (2014): 5.611

- [3] Raju VK. Sushruta of ancient India. Indian J Ophthalmol 2003; 51:119-122.
- [4] Rana RE, Arora BS. History of plastic surgery in India. Journal of postgraduate Medicine 2002; 48:76-8.
- [5] Das S. Urology in ancient India. Indian J Urol 2007;23:2-5.
- [6] Wise TA. Commentary on the Hindu system of medicine. Thacker Calcutta; 1845:1.
- [7] Hoernle AF. Studies in the medicine of ancient India. Clarendon Press: Oxford; 1907:109.
- [8] Johnston-Saint P. An outline of the history of medicine in India. Indian Med Rec 1929; 49:289.
- [9] Iram R. The Far East. In: Iram R, editor. Surgery. An illustrated history Philadelphia: Mosby; 1993: 65-9.
- [10] Tewari M, Shukla HS Sushruta: 'The Father of Indian Surgery' Indian Journal of Surgery.2005; 67(4):229-230
- [11] Chari PS. Sushruta and our heritage. Indian Journal of plastic surgery 2003; 36:4-13.
- [12] Hoernle AFR. The Bower Manuscript. Reprinted in Studies in the History of Science in India. 1982. Vol. I. (Ed.) Debiprasad Chattopadhyaya. New Delhi: Editorial Enterprises.116-140.
- [13] Mukhopadhyaya G. The surgical instruments of the Hindus, with a comparative Study of the surgical instruments of Greek, Roman, Arab and The modern European surgeons. Calcutta University Press: Calcutta; 1913:17.
- [14] Agarwal DP. Susruta: The Great Surgeon of Yore. http://www.infinityfoundation.com/mandala/t_es/t_es_a graw_
 - susruta_frameset.htm. Accessed on 07/07/2007
- [15] Castiglioni A. A History of Medicine, 2nd ed. Knopf AA. New York; 1947:85.
- [16] Ackernecht EH. A short history of medicine. Johns Hopkins University Press: 1982:41.
- [17] Muley G Susruta: Great Scientists of ancient India. http://www.vigyanprasar.gov.in/dream/july2000.article. htm.Accessed on 07/07/2007
- [18] Whipple AO. The story of wound healing and wound repair. Thomas C. Springfield: 1963:18.
- [19] Frank McDowell. The Source Book of Plastic Surgery. Baltimore; Williams and Wilkins Company: 1977:5-85